CASUALTY ACTUARIES OF GREATER NEW YORK CURRENT TRENDS IN ASBESTOS

MAY 23, 2016

Kip Makuc
Navigant Consulting, Inc.
1200 19th Street, NW
Washington, DC 20036
cmakuc@navigant.com

Lauren Cavanaugh
FTI Consulting
3 Times Square
9th Floor
New York, NY 10036
lauren.cavanaugh@fticonsulting.com



FILING TRENDS

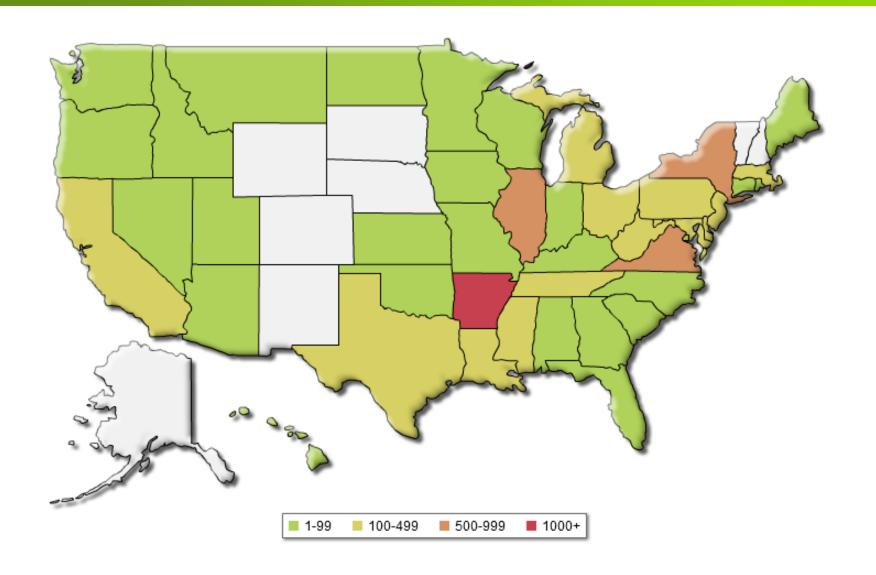
OVERALL



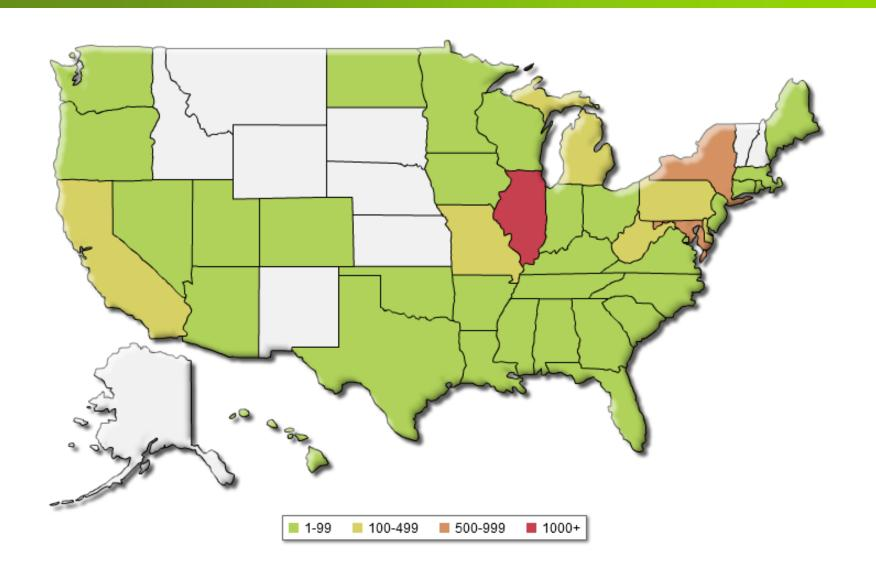
ASBESTOS FILINGS DECREASING

Data on this slide contains information that is proprietary to Navigant Consulting and may not be reproduced without written permission of Navigant Consulting.

NATIONWIDE FILINGS IN 2010 – ALL DISEASES



NATIONWIDE FILINGS IN 2015 – ALL DISEASES



FEWER NAMED DEFENDANTS

Data on this slide contains information that is proprietary to Navigant Consulting and may not be reproduced without written permission of Navigant Consulting.

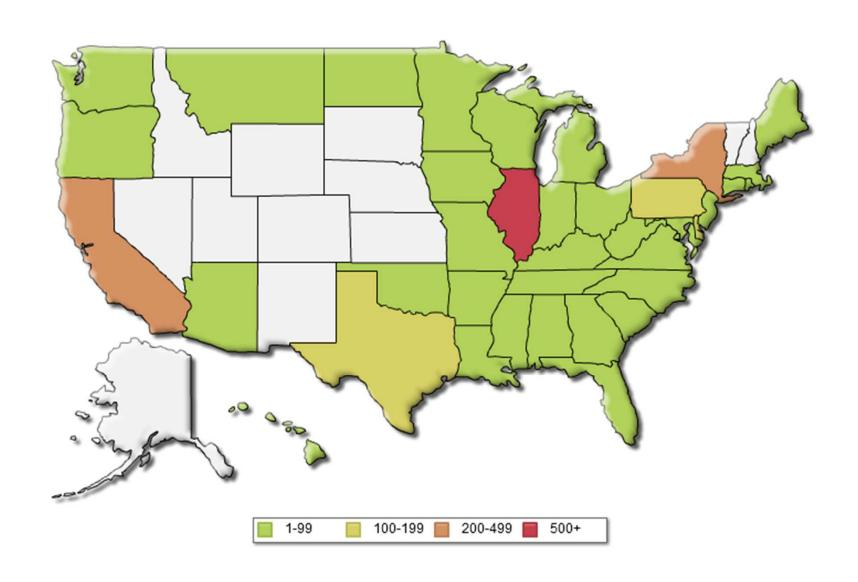


FILING TRENDS

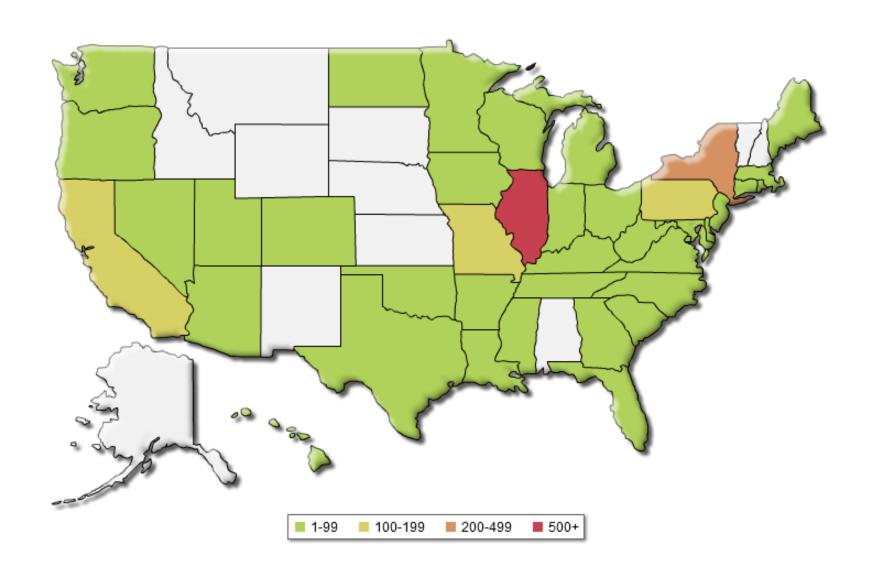
MESOTHELIOMA AND LUNG CANCER



NATIONWIDE FILINGS IN 2010 – MESOTHELIOMA



NATIONWIDE FILINGS IN 2015 – MESOTHELIOMA

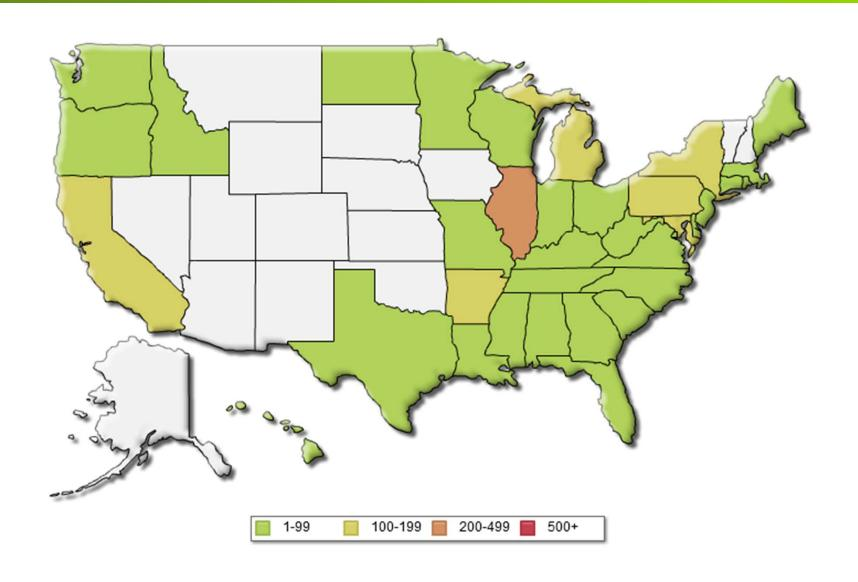


FEMALE FILINGS – APPROACHING 20%

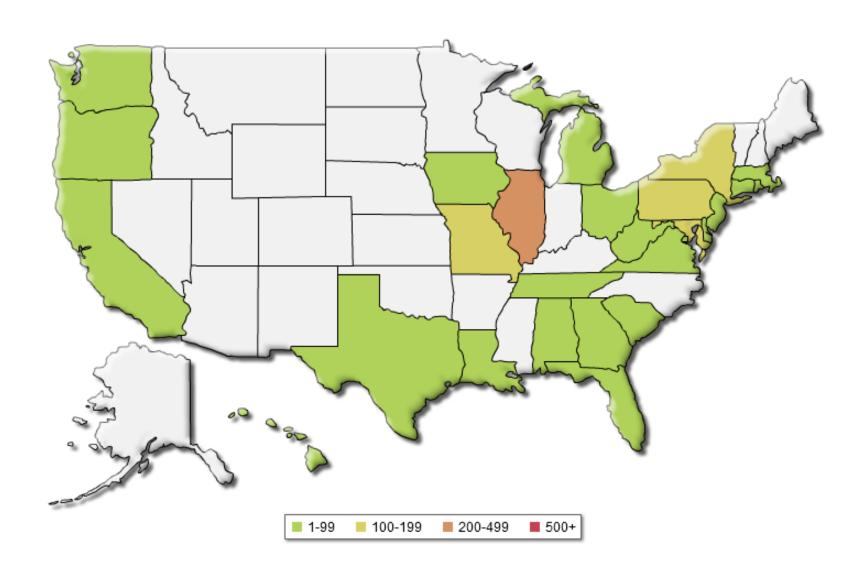
Data on this slide contains information that is proprietary to Navigant Consulting and may not be reproduced without written permission of Navigant Consulting.



NATIONWIDE FILINGS IN 2010 – LUNG CANCER



NATIONWIDE FILINGS IN 2015 – LUNG CANCER



CURRENT TRENDS IN COSTS

Indemnity

Defense Costs



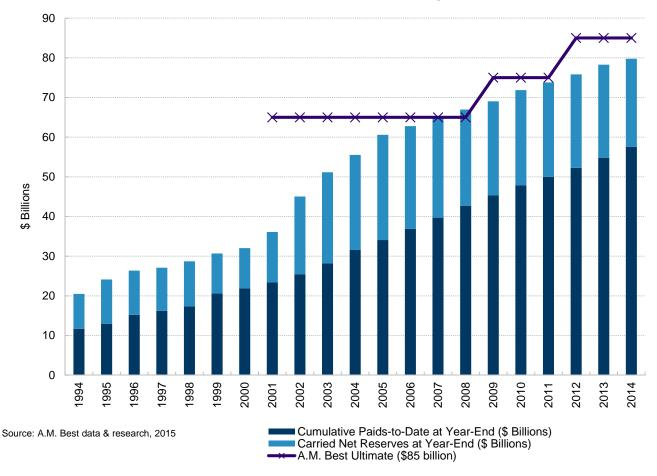


Overview of Asbestos Loss Trends for U.S. P&C Insurers

U.S. P&C Asbestos – Cumulative Net Incurred

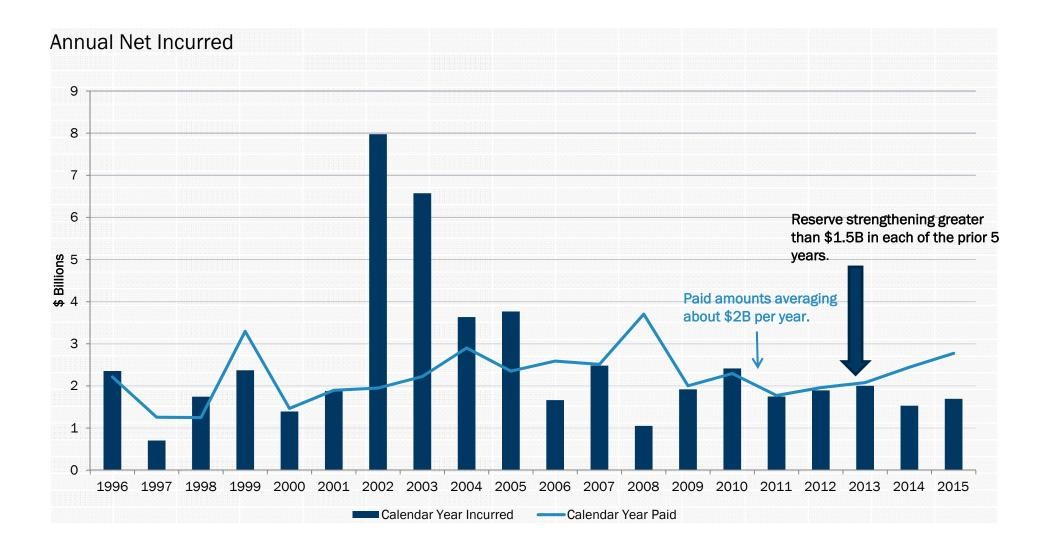
"Despite legislative changes that may benefit asbestos defendants, given the long latency period between exposure to asbestos and the manifestation of subsequent diseases and the large number of people directly or indirectly exposed, there could be upward pressure on A.M Best's ultimate industry loss estimates." A.M. Best Report

U.S. Asbestos - Cumulative Net Incurred Loss & Expense





U.S. P&C Asbestos Calendar Year Incurred





Survival Ratios

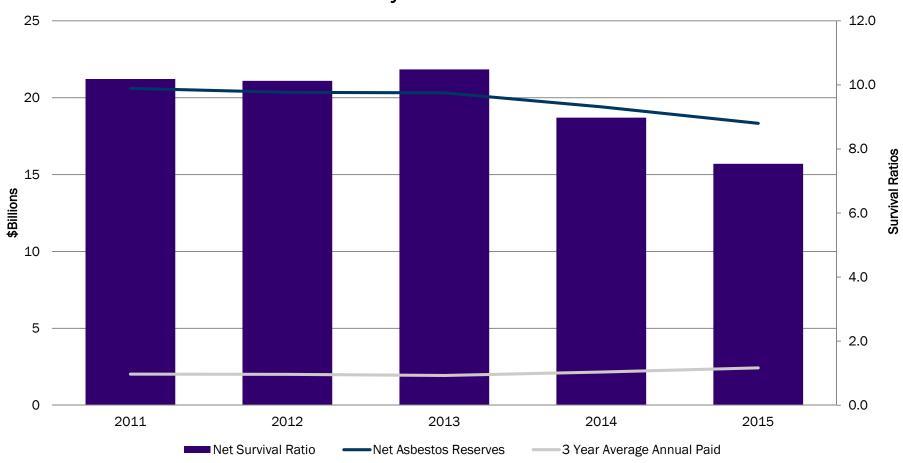
- Survival ratio is a common metric used for latent liabilities, such as asbestos, to assess adequacy of a company's reserve position against the industry, and also to measure the industry's relative reserve position over time.
- This metric reviews the average annual loss & LAE payments and the total loss & LAE reserves.

$$Survival\ Ratio = \frac{Total\ Loss + LAE\ Reserves}{Avg\ Annual\ Loss + LAE\ Payments}$$



Industry Asbestos Survival Ratios are Declining (U.S. P&C)

Net Industry 3 Year Survival Ratios

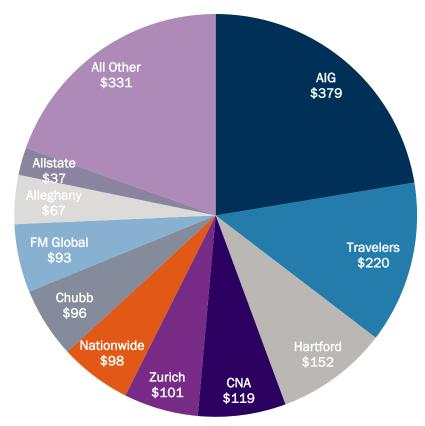


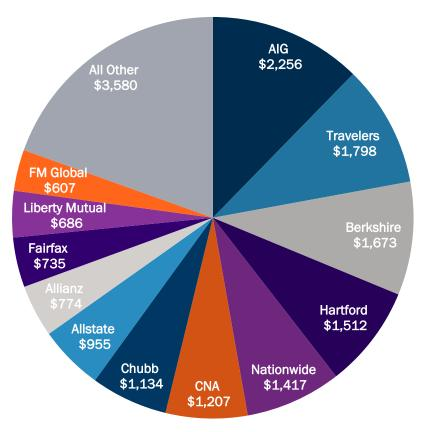


Asbestos Loss & LAE 2015 by Group (U.S. P&C)

Asbestos Incurred Loss and LAE 2015 (\$M)

Asbestos Unpaid Loss and LAE 2015 (\$M)



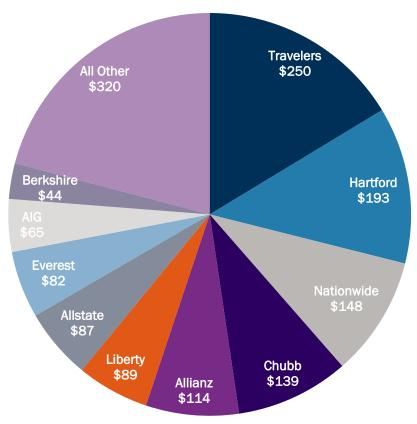


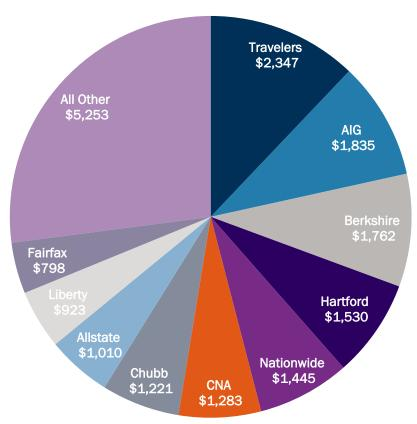


Asbestos Loss & LAE 2014 by Group (U.S. P&C)

Asbestos Incurred Loss and LAE 2014 (\$M)

Asbestos Unpaid Loss and LAE 2014 (\$M)









- Prior slides show data aggregated from Annual Statement,
 Note 33.
- Thus, data does not include significant liability from non-U.S.
 Insurers. For example,
 - Munich Re Group Annual Report Total asbestos reserves of about €1.7 Billion
 - Swiss Re Group Annual Report Total asbestos & environmental reserves of about \$2.1 Billion
- LPTs are booked as retroactive reinsurance. Thus, ceded reserves remain on ceding company's Note 33.
 - For example, Berkshire's NICO has assumed a number of LPT's containing asbestos liabilities, including:
 - Equitas \$7.6B 2015 Assumed Reserves
 - Liberty Mutual \$6.1B 2015 Assumed Reserves





Observed Increase in Ground-Up Projections



Overview of Actuaries' Considerations in Developing Liability Estimates Related to Asbestos

- Traditional loss development techniques are typically not relied upon, due to latency of diseases and that asbestos claims are allocated over many accident years.
- Typically, insurers use a model as follows (or something similar, depending on the availability of data)
 - Project ground-up losses by insured;
 - Allocate aggregate ground-up losses to coverage years;
 - Determine amount applicable to layers of coverage by coverage year.
- In order to estimate ground-up losses, a frequency/severity approach is typically used. Projections of future claims frequency typically based on epidemiological projections.



What are Companies saying?

- Reserve strengthening in large part due to more reported claims than expected, notably among peripheral defendants and for mesothelioma claims.
 - "Reserve development in 2015 was primarily due to ... a small percentage of the Company's direct accounts have experienced greater than expected claim filings, including mesothelioma claims. This was driven by a subset of peripheral defendants with a high concentration of filings in specific, adverse jurisdictions. As a result, the aggregate indemnity and defense costs have not declined as expected." Hartford 2015 10-K
 - "Reserve development in 2014 was primarily due to ... a higher than previously estimated number of mesothelioma claim filings and an increase in costs associated with asbestos litigation." Hartford 2015 10-K
 - "During 2013, unfavorable development was recorded [in part due to] higher than anticipated claim reporting."
 CNA Financial 2015 10-K
 - "Reserve additions for asbestos in 2015 [and 2014] were [in part due to] more reported claims than expected."
 Allstate 2015 10-K
- Companies also cite an increase in ultimate claim severity.
 - "While overall payment patterns have been generally stable, there has been an increase in severity for certain policyholders due to the continued high level of litigation activity" Travelers 2015 10-K
 - "During 2013, unfavorable development was recorded [in part due to] an increase in ultimate claim severity."
 CNA Financial 2015 10-K
 - "Reserve additions for asbestos in 2014 were [in part due to] increased severity." Allstate 2015 10-K



NCI MODIFIED NICHOLSON INCIDENCE

Data on this slide contains information that is proprietary to Navigant Consulting and may not be reproduced without written permission of Navigant Consulting.

MESOTHELIOMA INCIDENCE AGAINST NCI MODIFIED NICHOLSON INCIDENCE

Data on this slide contains information that is proprietary to Navigant Consulting and may not be reproduced without written permission of Navigant Consulting.





What could be causing these trends?

Effect of Increased Life Expectancy

- "In the past, individuals who were exposed to asbestos may have died of unrelated health problems. However, more people are now living long enough to begin to see the effects of their asbestos exposure.
 - In 1973, which was the height of asbestos consumption in the U.S., the average life expectancy was **71.4** years.
 - Today, the Center for Disease Control and Prevention (CDC) puts the U.S. average life expectancy at 78.8 years, and the trends show a clear pattern of increasing life expectancy over time.
 - This 10% increase from 71.4 to 78.8 is particularly important for mesothelioma cases, of which 80% can be attributed to asbestos exposure, because the average age of a person diagnosed with mesothelioma is 74, according to the Mesothelioma Cancer Alliance." A.M. Best Report
- "The emergence of a greater number of asbestos claims than anticipated as a result of extended life expectancies resulting from medical advances and lifestyle improvements" Travelers 2014 10-K



POTENTIAL EFFECT OF SECONDARY EXPOSURE CLAIMS

Data on this slide contains information that is proprietary to Navigant Consulting and may not be reproduced without written permission of Navigant Consulting.

Effect of Litigation Landscape

- Many companies are citing expanding coverage theories for liability.
 - "Recent industry-wide trends regarding expanding coverage theories for liability." AIG 2015 10-K
 - "The Company believes that the property and casualty insurance industry has suffered from court decisions and other trends that have expanded insurance coverage for asbestos claims far beyond the original intent of insurers and policyholders." Travelers 2015 10-K
 - "Among the complications are ... plaintiffs' evolving and expanding theories of liability." Allstate 2014 10-K
- Courts tend to prioritize claims involving credible evidence of injuries.
 - "Currently, in many jurisdictions, those who allege very serious injury and who can present credible medical evidence of their injuries are receiving priority trial settings in the courts, while those who have not shown any credible disease manifestation are having their hearing dates delayed or placed on an inactive docket. This trend of prioritizing claims involving credible evidence of injuries, along with the focus on defendants who were not traditionally primary targets of asbestos litigation, has contributed to the claims and claim adjustment expense payments we experienced." Travelers 2014 10-K

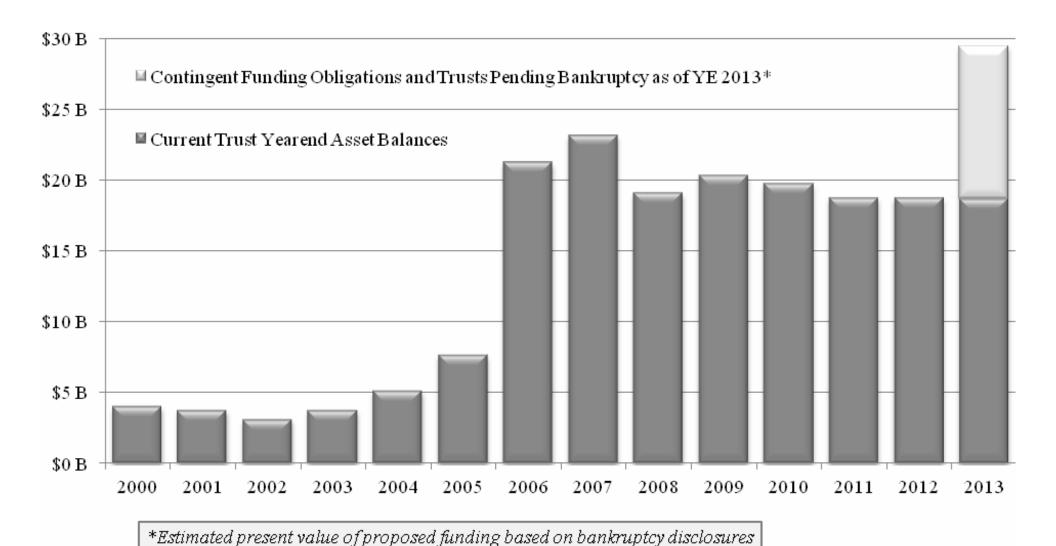


Bankruptcies Continue to Concern U.S. P&C Insurers

- "Uncertainty remains as to our ultimate liability for asbestos and environmental claims, which is due to several factors, including ... the number of insureds seeking bankruptcy protection and the effect of prepackaged bankruptcies." AIG 2015 10-K
- "Continued moderate level of asbestos-related bankruptcy activity" Travelers 2015 10-K
- "Among the complications are ... the impact of bankruptcy protection sought by various asbestos producers and other asbestos defendants." Allstate 2014 10-K
- "The bankruptcy of many traditional defendants has also caused increased settlement demands against those policyholders who are not in bankruptcy but remain in the tort system." Travelers 2014 10-K
- "Continued focus by plaintiffs on defendants who were not traditionally primary targets of asbestos litigation. The focus on these defendants is primarily the result of the number of traditional asbestos defendants who have sought bankruptcy protection in previous years." Travelers 2014 10-K



Bankruptcy Trusts







Other Observations from U.S. P&C Insurers

Claims are sometimes filed under Prem/Ops section of GL policy.

- "Uncertainty remains as to our ultimate liability for asbestos and environmental claims, which is due to several factors, including ... claims filed under the non-aggregate premises or operations section of general liability policies" AIG 2015 10-K
- "We also continue to be involved in coverage litigation concerning a number of policyholders, some of whom have filed for bankruptcy, who in some instances have asserted that all or a portion of their asbestos-related claims are not subject to aggregate limits on coverage. In these instances, policyholders also may assert that each individual bodily injury claim should be treated as a separate occurrence under the policy. It is difficult to predict whether these policyholders will be successful on both issues." Travelers 2014 10-K

Unavailability of other insurance sources

- "The Company's asbestos-related claims and claim adjustment expense experience also has been impacted by the unavailability of other insurance sources potentially available to policyholders, whether through exhaustion of policy limits or through the insolvency of other participating insurers." Travelers 2014 10-K
- "Among the complications are ... availability and collectability of recoveries from reinsurance." Allstate 2014 10-K

Direct Claims

■ "Further, in addition to claims against policyholders, proceedings have been launched directly against insurers, including us, by individuals challenging insurers' conduct with respect to the handling of past asbestos claims and by individuals seeking damages arising from alleged asbestos-related bodily injuries." Travelers 2014 10-K



STATUS OF TALC LITIGATION

 Current issues involving cosmetic talc litigation



Critical Thinking at the Critical Time ™